Extractive industries: the global civil society agenda



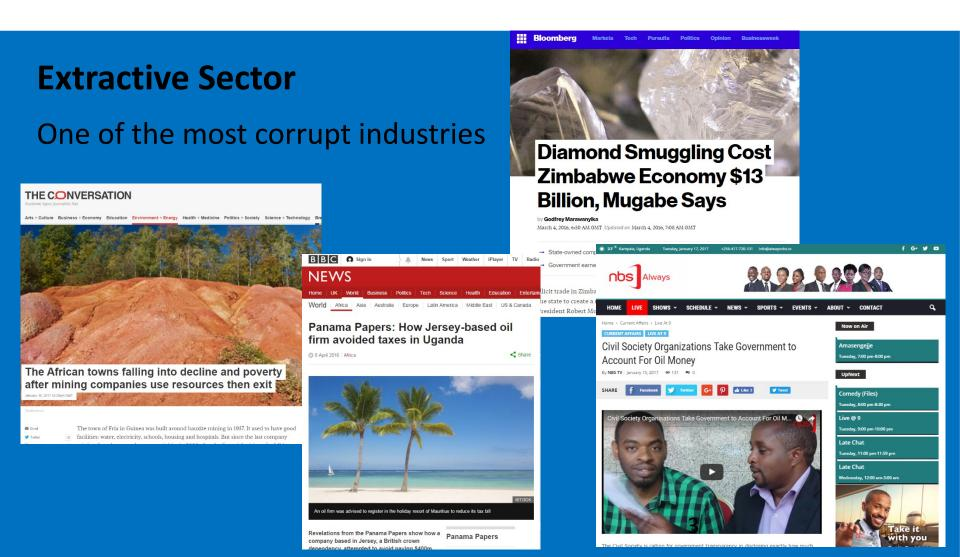
An international coalition working for a world where citizens benefit from their natural resources, today and tonorrow



OUR PRIORITIES

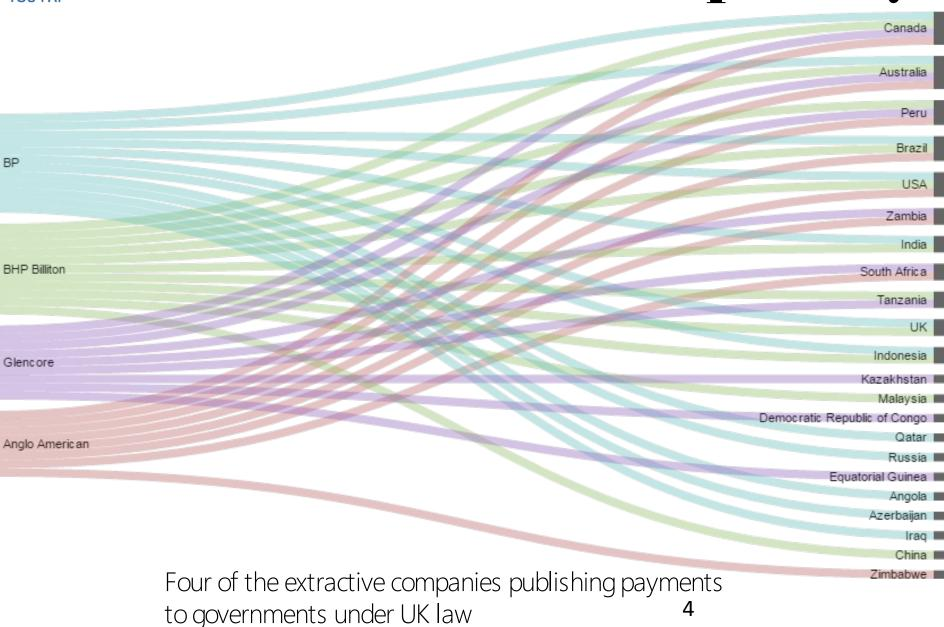


Corruption still rampant...





More transparency





publicly traded oil and gas companies will have to disclose in accordance with ESTMA



ESTMA report

Extractive Sector Transparency Measures Act - Annual Report

Reporting Year From: 1-Jul-15 To: 31-Dec-15 Reporting Entity Name From: 1-Jul-15 Canacol Energy LTD

Reporting Entity ESTMA Identification E478861

Number

Subsidiary Reporting Entities (if Geoproduc

Geoproduction Oil & Gas Company of Colombia (ESTMA ID E680285), Canacol Energy Inc. (ESTMA ID E144373), Canacol Energy Colombia SA (ESTMA ID E845851), CNE Oil & Gas SAS (ESTMA ID E777529)

Payments by Payee										
Country	Payee Name	Taxes	Royalties	Fees	Production Entitlements	Bonuses	Dividends	Infrastructure Improvement Payments	Total Amount paid to Payee	Notes
Colombia	COMUNIDAD MONTEGRANDE DEL PUEBLO ZENU					\$ 220,000			\$ 220,000	
Colombia	AGENCIA NACIONAL DE HIDROCARBUROS		\$ 2,040,000						\$ 2,040,000	ROYALTIES PAID IN KIND
Colombia	AGENCIA NACIONAL DE HIDROCARBUROS		\$ 2,530,000						\$ 2,530,000	OIL&GAS ROYALTIES
Colombia	DIRECCION DE IMPUESTOS Y ADUANAS	\$ 1,970,000							\$ 1,970,000)
Colombia	FONDO NACIONAL AMBIENTAL FONAM			\$ 80,000					\$ 80,000	
Colombia	AGENCIA NACIONAL DE HIDROCARBUROS				\$ 910,000				\$ 910,000)
Total		\$ 1,970,000	\$ 4,570,000	\$ 80,000	\$ 910,000	\$ 220,000	\$ -	\$ -	\$ 7,750,000	

NOTES:

necessary)

ALL PAYMENTS ARE REPORTED IN UNITED STATES DOLLARS (THE REPORTING CURRENCY OF THE REPORTING ENTITY) AND CONVERTED AT THE UNITED STATES DOLLAR TO COLOMBIAN PESOS EXCHANGE RATE AT THE TIME THE PAYMENT IS MADE. THE WEIGHTED AVERAGE UNITED STATES DOLLAR TO COLOMBIAN PESO EXCHANGE RATE OF THE PAYMENTS IS 2,988:1.

ALL PAYMENTS WITHIN THE \$100,000 CAD PER PAYEE REPORTING THRESHOLD HAVE BEEN INCLUDED AND CONVERTED USING THE DECEMBER 31, 2015 UNITED STATES DOLLAR TO CANADIAN DOLLAR EXCHANGE RATE OF 1.38:1.

ROYALTIES PAID IN KIND HAVE BEEN VALUED AT THE FAIR MARKET SALE PRICE AT THE TIME OF PAYMENT.

ALL NUMBERS HAVE BEEN ROUNDED TO THE NEAREST \$10,000 USD.



Data revolution

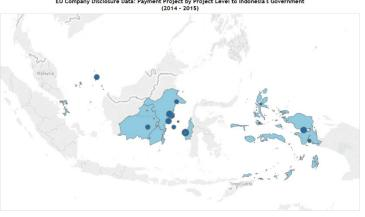



NEW FRONTIERS OF TRANSPARENCY





Are we ready to harness the party Disclosure Data: Payment Project by Project Level to Indonesia's Government (2014 - 2015) data revolution?





- Democratise access to data + user-centric approach
- Build a data-culture: training of transparency activists
- Data-based advocacy (e.g Uganda)
- Partner with new allies



HAS TRANSPARENCY LEAD TO ACCOUNTABILITY?

Has transparency in the extractive sector allowed men and women to claim fair benefits from natural resource extraction and improve their lives?



Against all odds

The perils of fighting for natural resource justice





Closing Civic Space

- 86% of world population live in countries restricting civic space
- 185 natural resource justice activists killed in 2015
- Honduras most dangerous country to be an activist
- Rise of authoritarianism and populism
- Post truth and alternative facts
- · Capture of the state by



WHAT'S NEXT?

Continue to build international campaign for transparent and responsible extractive sector

Address linkages between transparency, human rights and climate & environmental justice agendas Foster resilience of the movement in light of set backs